
## Oberbank Investor Presentation May 2025

VIEW

shadank

## **COMPANY PROFILE**



## FACT SHEET OBERBANK

<b>Oberbank: Facts &amp; Figures</b>			7th largest bank in Austria					
	Staff (FTEs)			Bank	Total assets			
	2,227	1		Erste Group Bank AG	337.2 billion			
		2	<b>Raiffeisen Bank</b> International	Raiffeisen Bank International AG	198.2 billion			
	Receivables from	3	Bank Austria	UniCredit Bank Austria AG	102.8 billion			
	customers 20.77 billion	4	BAWAG	BAWAG P.S.K. AG	55.5 billion			
		5	Raiffeisenlandesbank 🗙 Oberösterreich	Raiffeisenlandesbank OÖ AG	47.8 billion			
I	Primary funds 19.70 billion	6	X Raiffeisenlandesbank Niederösterreich-Wien	Raiffeisenlandesbank NÖ-Wien AG	36.3 billion			
		7	Oberbank	Oberbank AG	27.8 billion			
	Number of branches	8	<b>X</b> Raiffeisen-Landesbank Steiermark	Raiffeisen-Landesbank Steiermark AG	16.8 billion			
	176	9	HYPO NOE	HYPO NOE Gruppe	15.6 billion			

As of 31.12.2024

Source: Oberbank AG, Annual Report 2024 | Annual Reports of the respective institutions as of 31.12.24 | Values in EUR

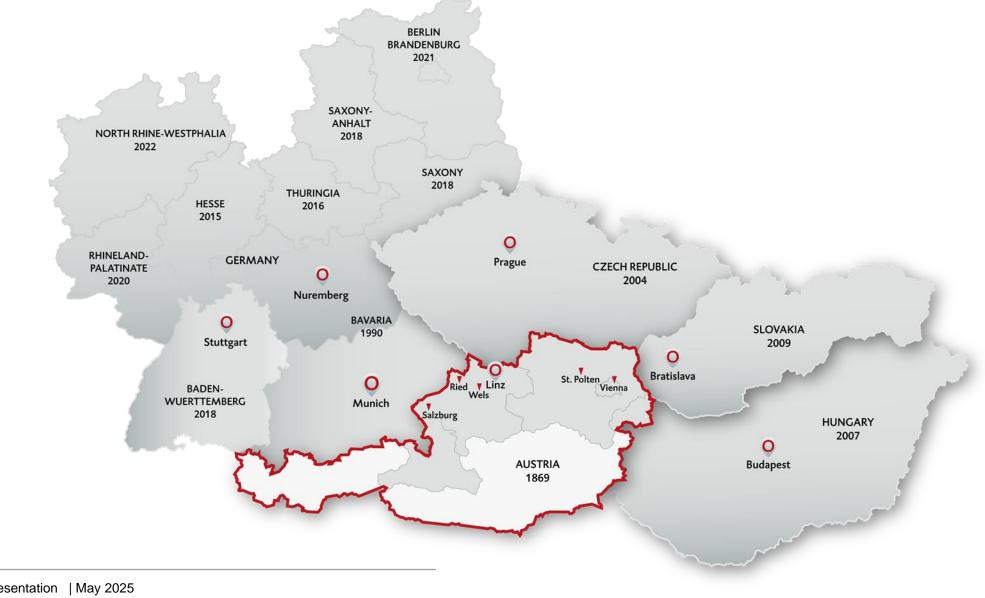
## INDEPENDENCE DEVELOPED OVER YEARS

1869 Found in Linz			agree	of syndicate ement with itanstalt	<b>1990</b> Market Bavaria	entry /Germany	2004 Mark the C Repu	ket en Czech	ntry in N	2015 Marke Hesse Germ	e/	try in	Ma No	<b>22</b> arket entry in orth Rhine estphalia
				<b>1986</b> Initial public offering at the Vienna Stock Exchange		2000 Introduction of Oberbank, BTV and BKS as 3 Banken Gruppe			9 rket entry Slovakia		Bao Sax	8 rket entry in den-Württemberg kony & kony-Anhalt	g,	
	1929 Creditanstalt becomes maj shareholder	1952 Creditan sells 1/3 of its sha BKS and	ares to			dation of nken-EDV	M	007 larket	2013 150 branch entry gary	<b>20</b> Mi		2019 150 Years of Oberbank 177 branches t entry ringia	1	2024 40 Years Independency 176 branches entry in and Palatinate

As of: 31 March 2025

0

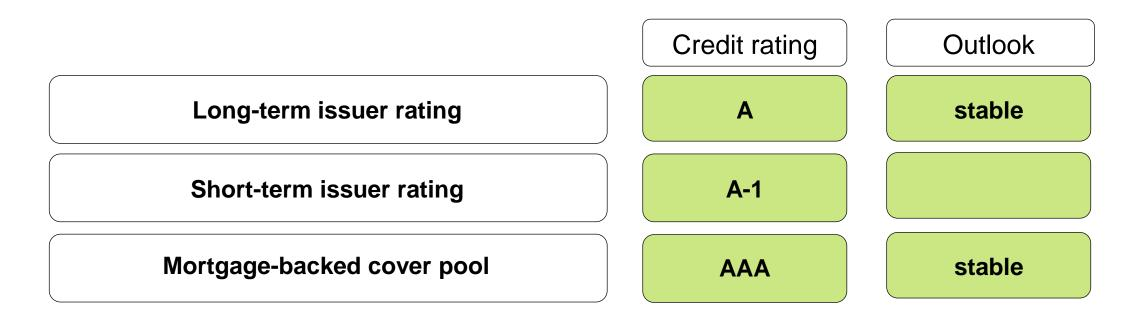
#### **5 COUNTRIES – 176 BRANCHES – ONE OBERBANK**



Source Oberbank AG As of: 31.03.2025

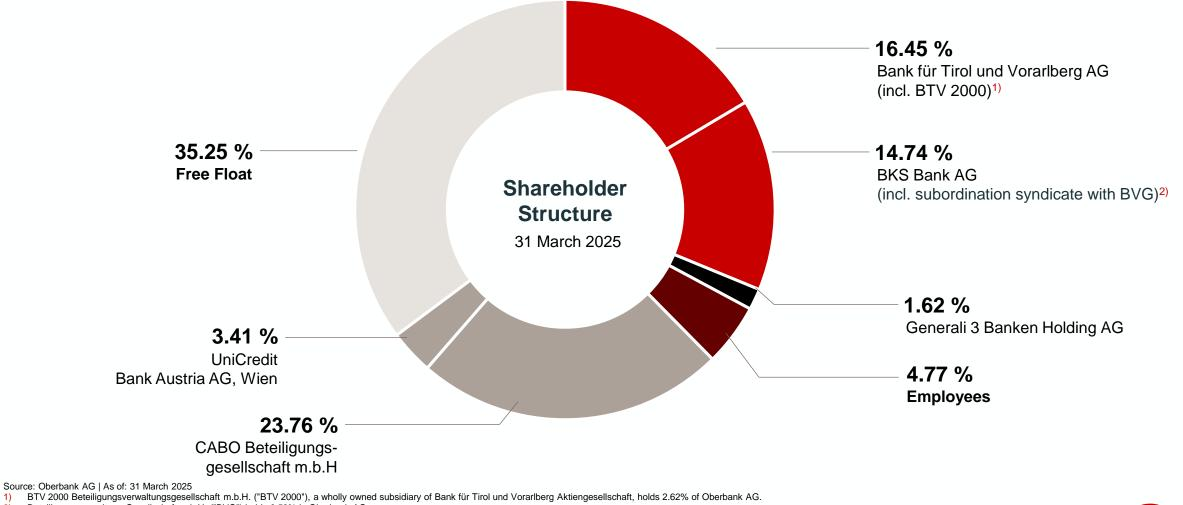
### **RATING OVERVIEW OF OBERBANK**

#### **Rating by Standard & Poor's**



Source: Standard & Poor's As of: 31.03.2025 Issuer rating; 08.04.2024 Transaction Update: Oberbank AG (Mortgage Covered Bond Program)

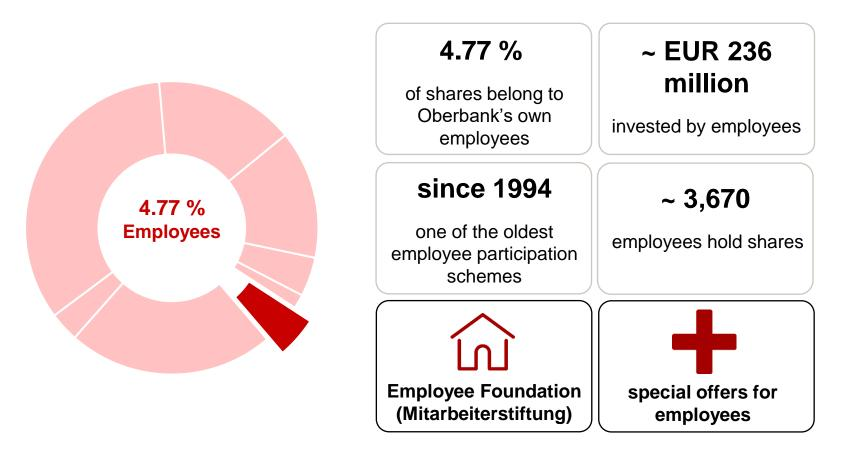
### SHAREHOLDER STRUCTURE ENSURES AUTONOMY



Beteiligungsverwaltung Gesellschaft m.b.H. ("BVG") holds 0.58% in Oberbank AG 2)

1)

#### WE HAVE ONE OF THE OLDEST EMPLOYEE PARTICIPATION PROGRAMMES IN AUSTRIA



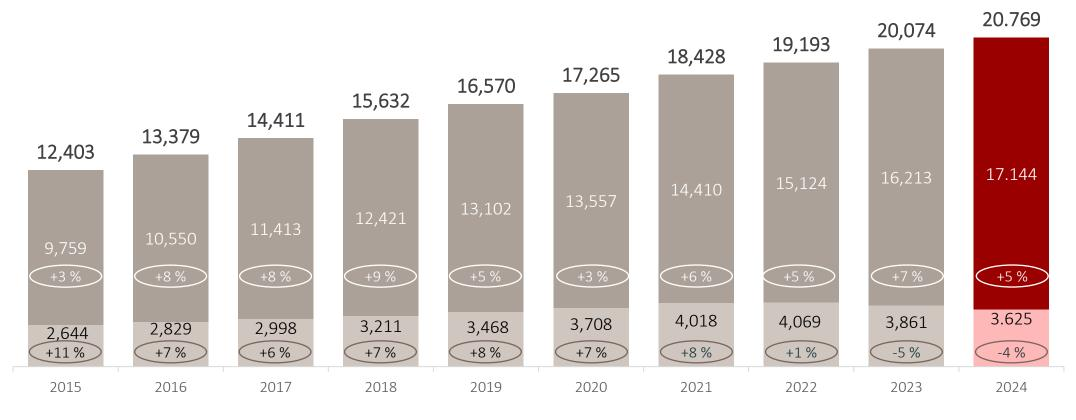
Source: Oberbank AG As of: 31.03.2025

### **BUSINESS MODEL**

		Por		
	Corp	~ 58,500 Dorate & Business Customers	~ 269,00 Retail Customers	00
s Finance	Export & investment finance	(Structured) finance, private equity,	Real estate finance & subsidised loans	Retirement provisioning
Business	Documentary business & guarantees	mezzanine capital, leasing	Private banking & asset	Consumer loans &
Risk Mgmt.	Interest rate & currency management	Business investments & pension plans	management	vehicle leasing
Payment services	Payment services & cash management		Accounts & Cards	Savings deposits

Source: Oberbank AG, Annual Report per 31.12.2024

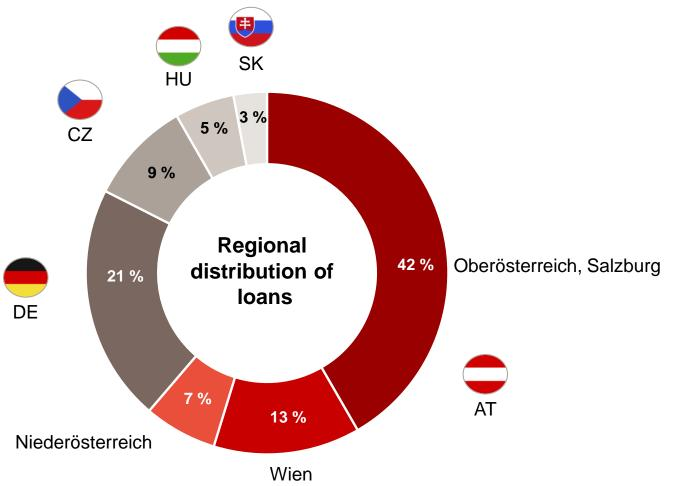
# EXPANSION ALSO REFLECTED IN THE DEVELOPMENT OF LENDING VOLUME



Retail Loans Corporate Loans

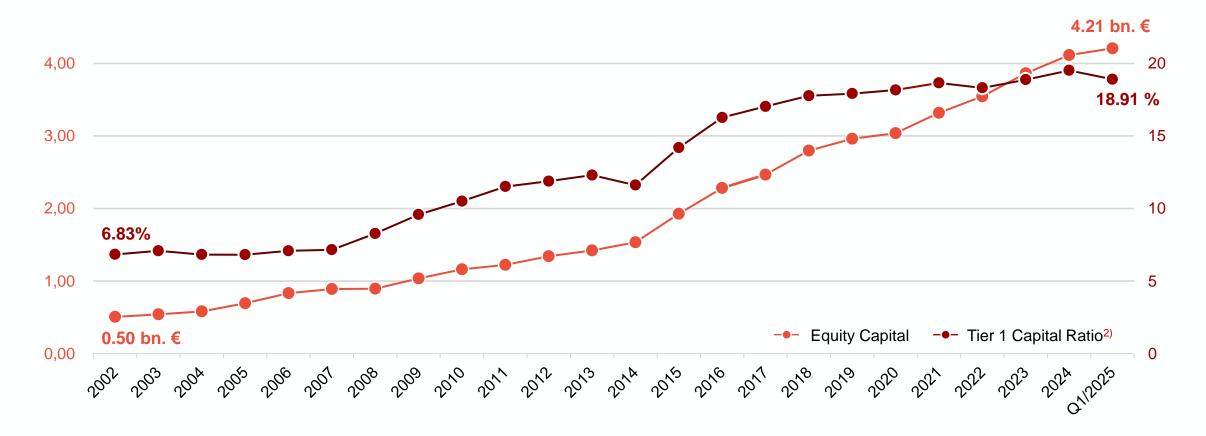
Source: Oberbank AG, Annual Reports 2015 to 2024 Amounts in billion €

# DISTRIBUTION OF LOANS REFLECTS THE REGIONAL FOCUS



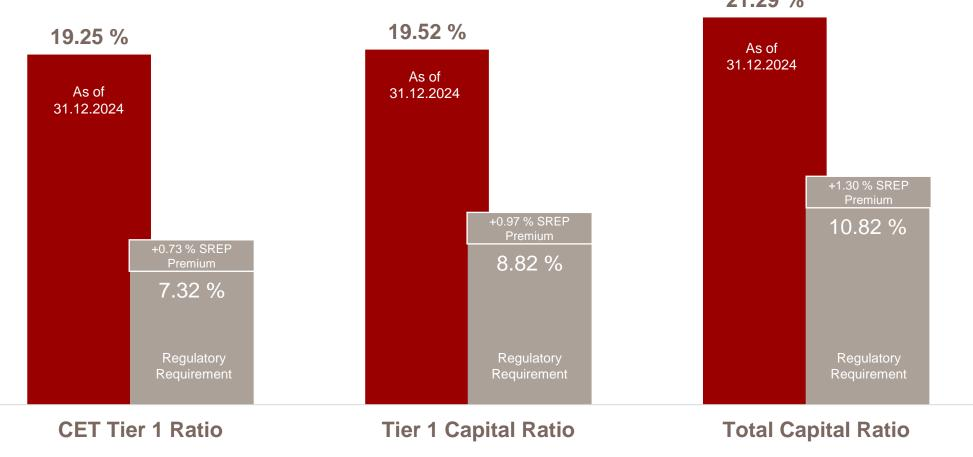
Source: Oberbank AG As of 31.03.2025

#### **EQUITY INCREASE OVER THE PAST YEARS**



 Average growth compared with reference figures per 31.12. capital increase included; compound interest method
 Tier 1 Capital Ratio according to Basel I (until 2007), Basel II (2008-2013) and Basel III (since 2014) Source: Oberbank AG, Shareholder Reports 2002 – 2024

## WE MEET THE STATUTORY CAPITAL REQUIREMENTS



21.29 %

Source: Oberbank Annual Report as of 31.12.2024; As of 31.12.2024

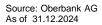
#### **OBERBANK'S STRATEGIC INVESTMENT PORTFOLIO**

Financial and Insurance companies **Industrial Sector** 



# **BKS Bank**

3 Banken-Generali Investment-Gesellschaft m.b.H.





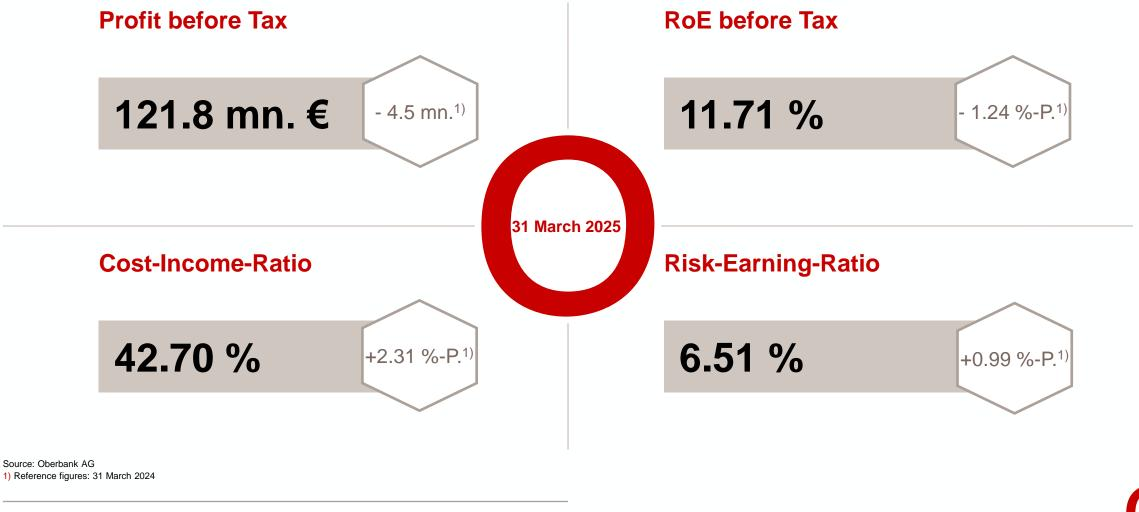
voestalpine



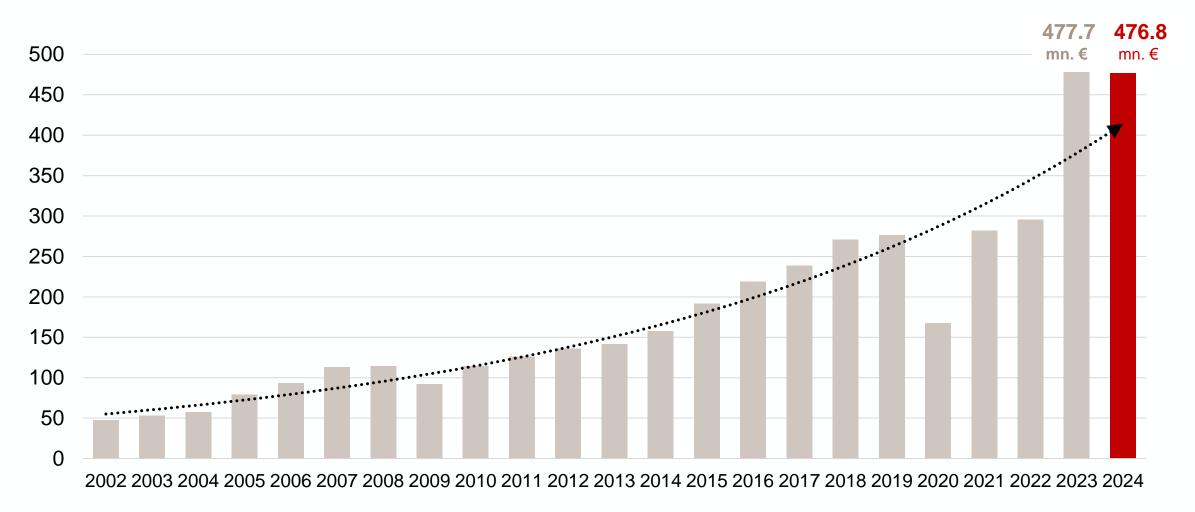




#### **RESULTS Q1 2025: RESPECTABLE RESULTS DESPITE TURBULENCES IN GLOBAL ECONOMY**



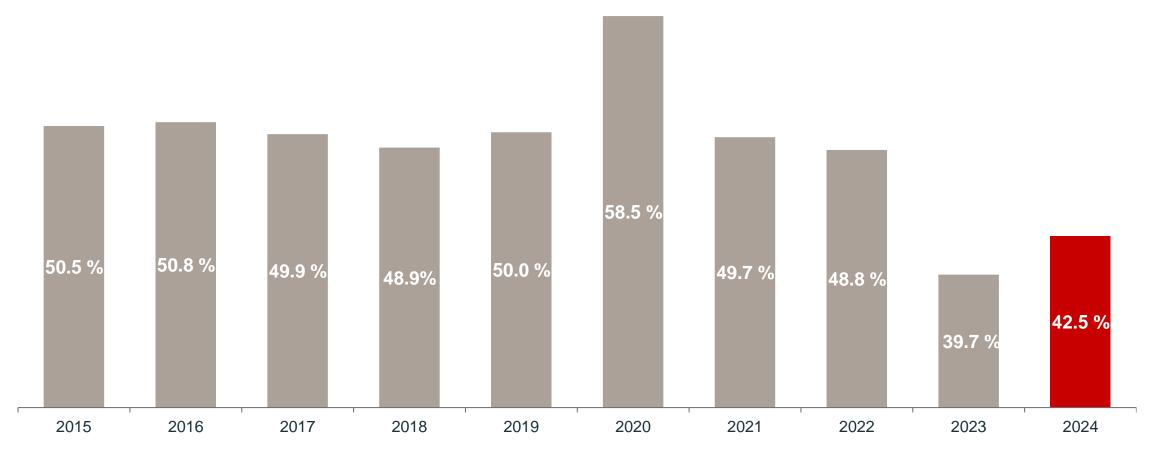
## **PROFIT BEFORE TAX IN A LONG-TERM COMPARISON**



Source: Oberbank AG, Shareholder Reports 2002 – 2024

### **STABLE COST STRUCTURE**

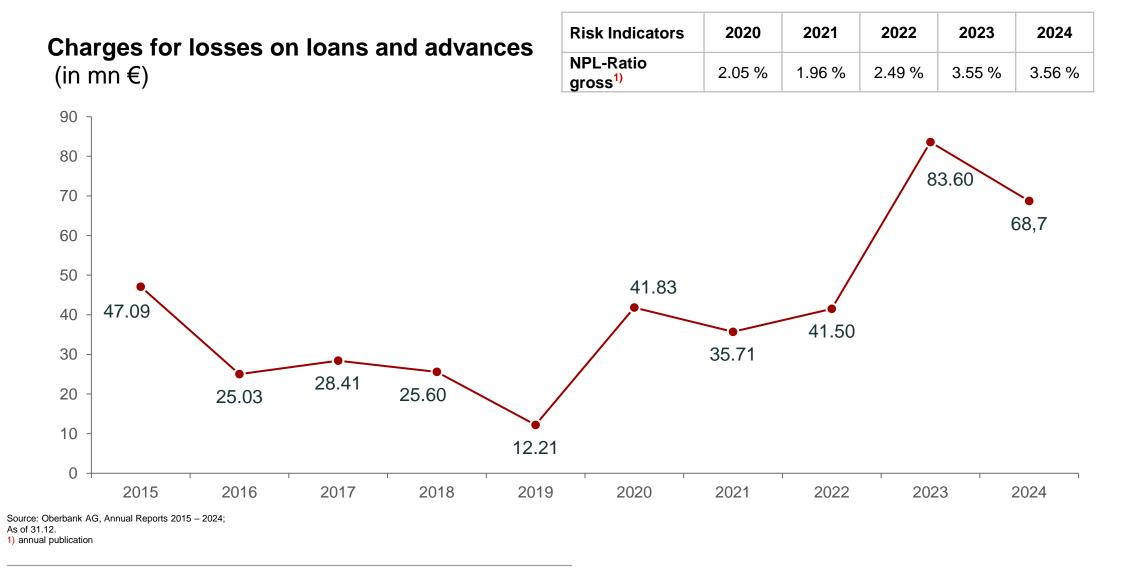
Kosten-Ertrags-Verhältnis (CIR)



Source: Oberbank AG, Annual Reports 2015 – 2024 As of 31.12.

0


## LOAN LOSS PROVISIONS



#### **OBERBANK STRATEGY 2025**



## SUSTAINABILITY



## SUSTAINABILITY AT OBERBANK

Environment	<ul> <li>Clear commitment to the goal of the Paris Climate Agreement to limit global warming to 1.5°C</li> <li>Decarbonisation of the credit portfolio by applying exclusion and positive criteria</li> <li>Impact reporting: measurement and reporting on the impact of our loans (CO2 reduction)</li> <li>Climate neutrality of own operations (in Scope 1 &amp; Scope 2) by 2025</li> </ul>
<b>S</b> Social	<ul> <li>Fair employer &amp; employee satisfaction</li> <li>Sustainable human resources development &amp; active health management</li> <li>Employee participation scheme: one of the oldest employee participation schemes in Austria</li> <li>Social responsibility: we support numerous initiatives in our regions</li> </ul>
Governance	<ul> <li>Identification and measurement of ESG risks in our credit portfolio</li> <li>Proactive stakeholder dialogue as a fixed component of sustainability management</li> <li>Implementation of an in-house sustainability organization</li> <li>Compliance: high quality training courses guaranteed for all employees</li> </ul>

#### We make concrete, measurable contributions to help achieve the UN Sustainable Development Goals:



## **STRATEGIC FIELDS OF ACTION UNTIL 2025**



#### Governance

Commitment to 1.5 C goal

Sustainability is part of the overall bank strategy

Engagement in ESG initiatives

Dialogue with stakeholders



#### Finance & lending policy

Minimum of EUR 1.5 billion in sustainable loans granted to individuals

Decarbonisation of the portfolio

#### Impact reporting:

50 % of all new issues meet ESG criteria (green/social bonds)



#### Asset Management

Increasing the volume of sustainable 3BG retail funds to more than EUR 1 billion



Environment

Climate neutrality Scope 1 & Scope 2

 $CO_2$  carbon footprint per employee < 1 ton  $CO_2$ 

#### Employees

Next generation: 80 % of management staff recruited from within the company

Gender balance: 30 % female management staff



0001013

Commitment to regionality principle

95 % of our sponsoring budget goes into our markets

Procurement primarily from the region



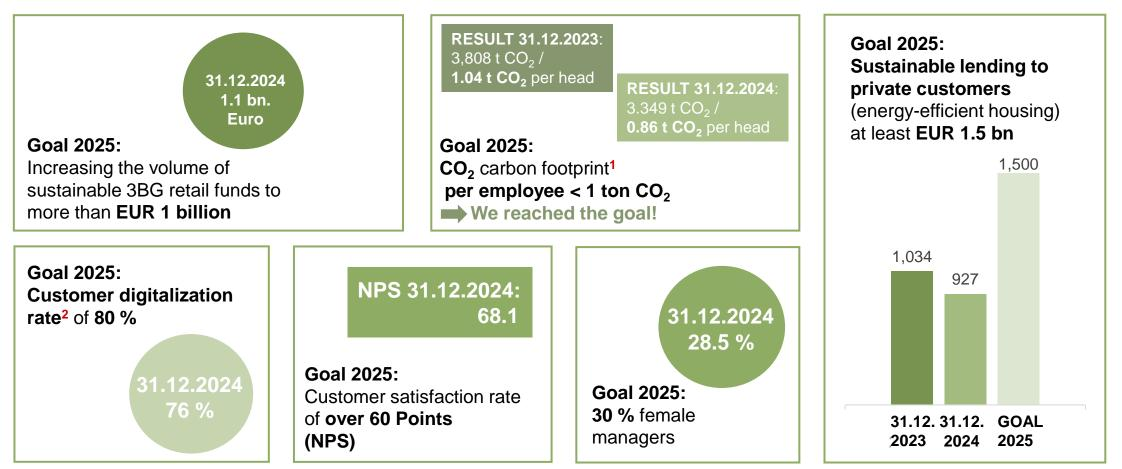
#### Customers

Retain high customer satisfaction rating (Net Promoter Score > 60)

Digitisation degree of customers > 80 %



# ON THE WAY TO ACHIEVING OUR SUSTAINABILITY GOALS 2025



 $^1\,CO_2$  emissions in Scope 1 und Scope 2 (location-based)  $^2$  measured by the use of the customer portal

#### OUR BIGGEST CHALLENGE: DECARBONIZING OUR CREDIT PORTFOLIO

- Clear commitment to the goals of the Paris Climate Agreement is an integral part of Oberbank's sustainability strategy.
- In order to contribute to reaching the Paris goals, our greatest leverage lies in steering our credit portfolio towards carbon neutrality.

**Decarbonizing our credit portfolio – next steps:** 

- First disclosure of our portfolio's CO<sub>2</sub>-emissions in our 2022 sustainability report (applying PCAF-methodology)
   PCAF PCAF Partnership for Carbon Accounting Financials
- 2. Development of a roadmap to decarbonize our credit portfolio in accordance with regulatory requirements on the national and European level.

Oberbank AG has committed to set science-based targets with the Science Based Targets initiative.

## SUSTAINABILITY ORGANISATION


Oversight						
Oberbank AG Supervisory Board						
Management Board						
<b>Full Management Board</b> Franz Gasselsberger, Florian Hagenauer, Martin Seiter, Isabella Lehner, Romana Thiem <b>Management Board Member responsible for sustainability</b> Isabella Lehner						
Strategy and steering						
ESG Unit Sustainability	nub	Sustainability Steering Committee Full Management Board & department heads				
Implementation						
Sustainability Officers of the central departments	ESG Unit staff	<b>All employees</b> When working on projects, brainstorming				

## **RATINGS, AWARDS, MEMBERSHIPS & PARTICIPATION**



ISS ESG 28.12.2023; ISS ESG is the responsible investment arm of Institutional Shareholder Services Inc., the world's leading provider of environmental, social, and governance solutions for asset owners, asset managers, hedge funds, and asset servicing providers. Source: https://www.issgovernance.com/esg/ratings/

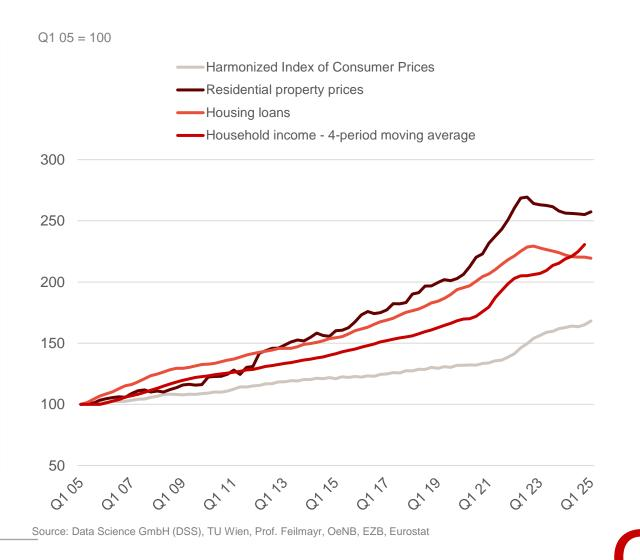
# **REAL ESTATE MARKET**



## **DEVELOPMENT OF THE REAL ESTATE MARKET IN AUSTRIA**

Real estate prices compared to consumer prices, credit and income

- After growth, a phase of stabilization has taken hold since the end of 2022
- Prices in Austria have risen 2.7 times since
   2005 and have doubled since 2010
- The price increase is not only significantly stronger than in the eurozone, but also stronger than the growth in disposable income or consumer prices.



Source: OeNB-Immobilienmarkt-Dashboard

## SHARP DECLINE IN LOANS AND APPROVALS

Housing loans to the household sector - Austria compared with the euro area



Source: OeNB, EZB

#### Building permits and completions

Annual change %



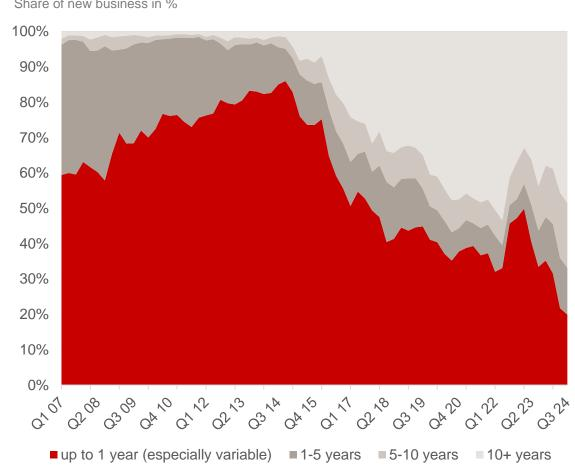
- Sharp decline since August 2022 closely linked to rising interest rates
- Partly pull-forward effects from KIM-V (Kreditinstitute-Immobilienfinanzierungsmaßnahmen-Verordnung)



## **DEVELOPMENT OF THE REAL ESTATE MARKET IN AUSTRIA**

Fixed-interest periods for housing loans in Austria


- Austria: Share of variable-rate loans remains high
- Share of variable-rate loans was still over 80 % in 2014 and has fallen significantly
- the proportion of loans with a lock-in period of more than 10 years was small in 2014 at 2 % and has now risen to 49 %
- In the eurozone, the proportion of variablerate loans is lower, while the proportion of long-term loans (over 10 years) rose to 54%



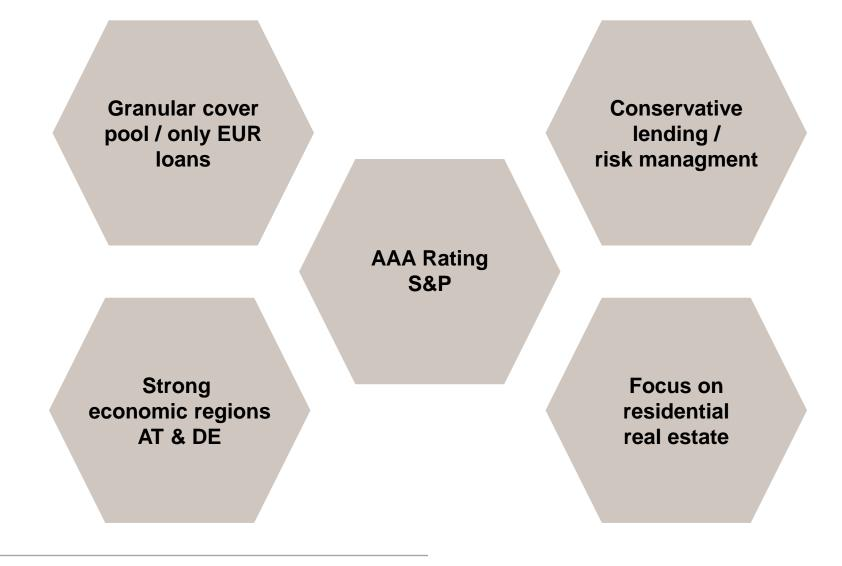
Share of new business in %

Source: OeNB-Immobilienmarkt-Dashboard

# **COVER POOL**

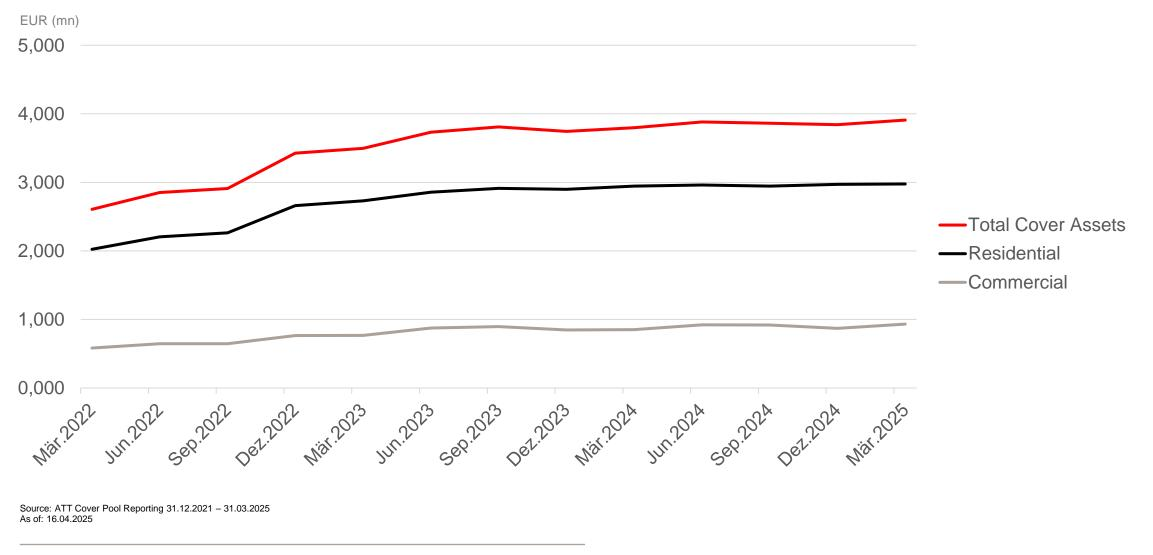


#### **OBERBANK MORTGAGE-BACKED COVER POOL**




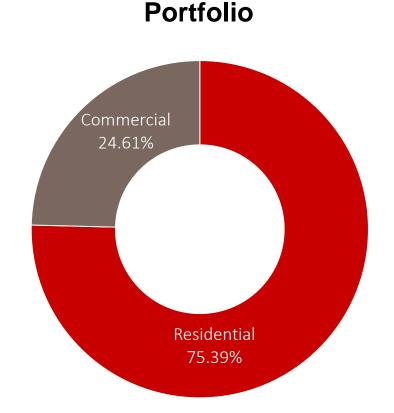
Source: Oberbank AG As of: 31.12.2023

## **COVER POOL – FOCUS RESIDENTIAL**



# HIGH OVERCOLLATERALISATION – FOCUS ON HOUSING SECTOR

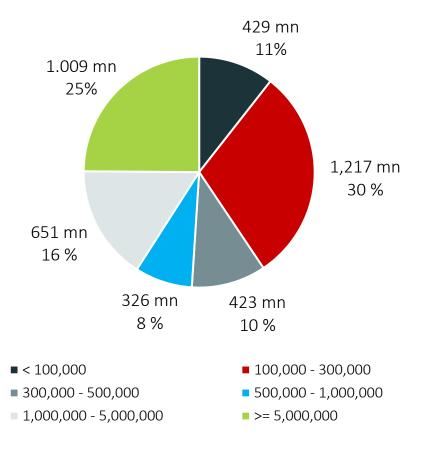


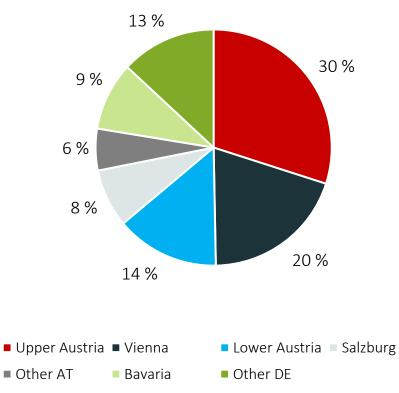


## **COVER POOL - COMPOSITION**

#### Granularity – 40 % < 300,000 EUR €


#### **Regional distribution**





Source: ATT Cover Pool Reporting as of 31.03.2025


# TREND TOWARD FIXED INTEREST RATES FOR HOUSING LOANS



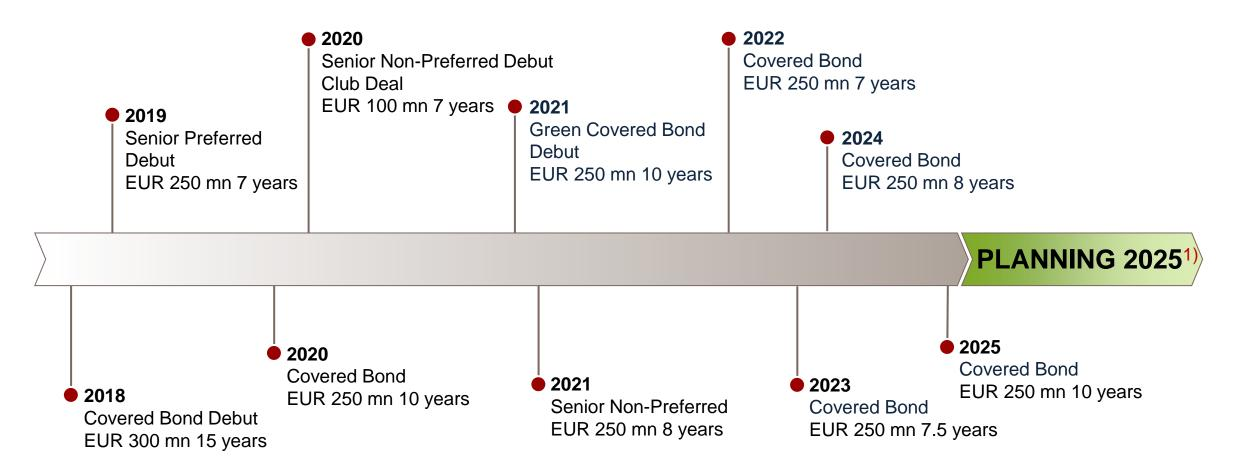
in % of the portfolio

Source: ATT Cover Pool Reporting as of 31.03.2025

## FUNDING



## **FUNDING ACTIVITIES**



1) The planning status is 16.04.2025. Issuances cannot be guaranteed, because they depend on the market situation and other economic and regulatory factors.

Source: Oberbank AG, Icon made by Darius Dan from www.flaticon.com As of 16.04.2025

#### SUMMARY

#### Independence is a key goal

Strong & sustainable ownership structure

#### High degree of stability

- Stable operating result
- Total capital ratio of 21.29 %<sup>1)</sup>
- Long-term issuer rating (S&P):
   A, with a stable outlook<sup>2)</sup>



#### **Sustainability**

- Precise, measurable contributions to help achieve the SDG
- Strategic fields of action until 2025

#### **Clear expansion strategy**

Focus on economically strong regions in Austria, Germany, Czech Republic, Hungary and Slovakia

I) Interim Report to Shareholders as of 31. December 2024

2) As of 31.03.2025 Issuer rating by Standard & Poor's

## CONTACTS



#### Florian Hagenauer

Member of the Board

+43 / 732 / 7802 - 37206 +43 / 664 / 805565 000 florian.hagenauer@oberbank.at



#### Nora Berger

**Sustainability Management** 

+43 / 732 / 7802 - 37127 +43 / 664 / 805565 551 nora.berger@oberbank.at

Source: Oberbank AG



#### Dir. Robert Musner, MBA

Head of Treasury & Trading

+43 / 732 / 7802 - 32640 +43 / 664 / 805565 224 robert.musner@oberbank.at



#### **Thomas Katzlinger**

Group Head Trading / Capital Markets

+43 / 732 / 7802 - 32637 +43 / 664 / 805565 534 thomas.katzlinger@oberbank.at

## DISCLAIMER

This presentation (the "**Presentation**") has been prepared by Oberbank AG (the "**Company**") exclusively for advertising purposes. It serves merely as information and does not constitute a financial analysis or advice or recommendation for any financial instrument; neither does it constitute an offer to sell or a solicitation to buy securities of the Company.

Neither the Company nor the management or staff of the Company or affiliated companies are under the obligation to update the data contained in this Presentation or to adjust the data to future events and developments; neither do they make any declarations, warranties or representations - explicitly or implied - to the effect that the statements in this Presentation are correct, complete and not misleading.

This Presentation or any copy of it is not permitted to be brought to or published in the United States of America, Australia, Canada, Japan, Ireland, United Kingdom or any other country in which the distribution, the use and the publication of these materials are against the law. The securities have not been registered pursuant to the United States Securities Act of 1933 or any other authority of a U.S. state or pursuant to the applicable securities laws of Australia, Canada, Japan, Ireland or the United Kingdom and are not permitted to be offered for sale or sold in the United States or for the account of a US person or another person who is a resident of Australia, Canada, Japan, Ireland or the United Kingdom. There will be no public offering of the securities in the United States, Australia, Canada, Japan, Ireland or the United States, Australia, Canada, Japan, Ireland or the United Kingdom.

Potential recipients of this Presentation may not interpret the contents of this Presentation as advice in legal, tax or investment matters, and must reach their own assessments with respect to such matters and other consequences of an investment in the Company or in securities issued by the Company, including the benefits of investments and the related risks.

By accessing this Presentation, you confirm to the Company that you are (i) permitted to receive such information under all applicable laws, and (ii) that you alone are responsible for your own assessment of the market position of the Company and will conduct your own analysis, furthermore, you are solely responsible for reaching an opinion on the potential development of the Company.

Although the Company assesses the sources used in this Presentation as reliable, we do not assume any liability for the completeness or correctness of the information provided in this Presentation. In particular, the Company does not assume any liability for the correctness of the figures given. The figures given in this Presentation refer to the past. These can not be used to derive future trends.

Oberbank AG. Legal Form: Aktiengesellschaft (Joint Stock Company). Registered Office: Untere Donaulände 28, A-4020 Linz, Austria. Commercial Register No.: FN 79063 w, Landesgericht Linz (State Court of Linz)